

This pattern is a sampler of lace patterns, all of which use only knit; purl; knit 2 together; slip-slip-knit; slip 1, knit 2 together, and pass slipped stitch over knit stitch; and knit front and back into a stitch. Each knit pattern is separated by 4 rows of reverse stockinette and each pattern area has 5 stitches of garter stitch on each side. All lace patterns were taken from laceknittingstitches.com, but charted by me.

Supplies: DK-weight yarn (e.g. Lion Brand Jamie) five 50g skeins or 685 yards; US #6 knitting needles; tapestry needle (for Russian join) and scissors; stitch counter or pen/pencil for counting rows.

Cast on 60 stitches and knit 4 rows of garter stitch, i.e. Rows 1-4: knit all stitches.

Knit 4 rows of reverse stockinette, i.e.

Row 1: purl all stitches


Row 2: knit all stitches

Row 3: purl all stitches

Row 4: knit all stitches

	Key										
	K (Knit)										
/	K2tog (Knit 2 together)										
0	YO (Yarnover)										
\	SSK (Slip 2 stitches individually, insert										
	left needle into both and knit together)										
٨	SK2P (Slip 1 stitch, knit the next 2 together,										
	pass slipped stitch over knit stitch)										
•	P (Purl)										

Now start knitting lace pattern #1: Quatrefoil Eyelet.



Each right-side row (odd-numbered row) is knit as follows:

Knit 5 stitches, knit the chart starting with row 1 from right-to-left following the chart, repeating the pattern between the red lines 5 times before doing the last 3 knit stitches, and ending the row with knit 5 stitches

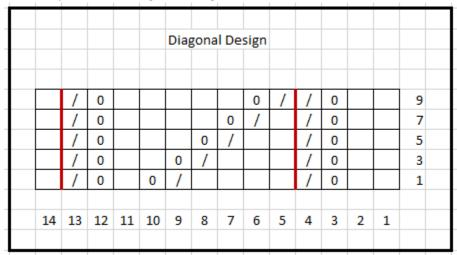
Each wrong-side (even-numbered) row is knit as follows:

Knit 5 stitches, purl 50 stitches, knit 5 stitches.

Knit the 16-row pattern completely twice.

Knit 4 rows of reverse stockinette: rows 1 and 3: purl all stitches, rows 2 and 4: knit all stitches.

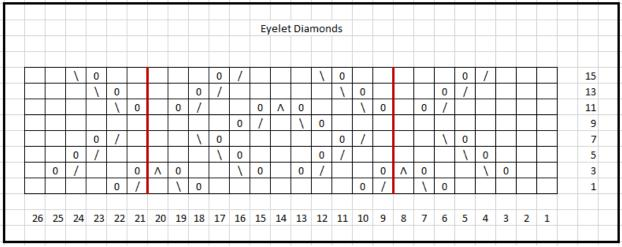
Knit lace pattern #2: Diagonal Design.



Each right-side row is knit as knit 5, knit chart (repeating between red lines 5 times), knit 5 and each wrong-side row is knit as knit 5, purl 50, knit 5. Knit the 10-row pattern three times.

Knit 4 rows of reverse stockinette: rows 1 and 3: purl all stitches, rows 2 and 4: knit all stitches.

Knit lace pattern #3: Eyelet Diamonds.



Each right-side row is knit as knit 5, knit chart (repeating between red lines 3 times), knit 5 and each wrong-side row is knit as knit 5, purl 50, knit 5. Knit the 16-row pattern twice.

Knit 4 rows of reverse stockinette: rows 1 and 3: purl all stitches, rows 2 and 4: knit all stitches.

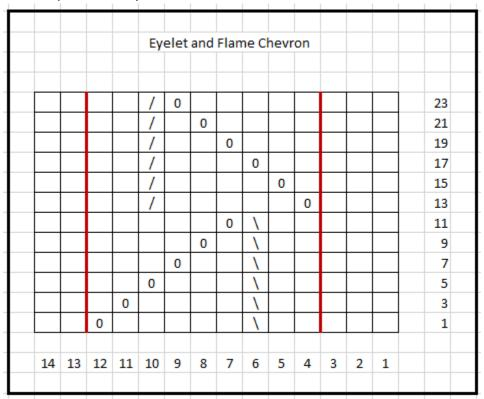
Knit lace pattern #4: Miniature Leaf.

Miniature Leaf												
				0	٨	0			3			
	0	٨	0						1			
8	7	6	5	4	3	2	1					

Each right-side row is knit as knit 5, knit chart (repeating between red lines 8 times), knit 5 and each wrong-side row is knit as knit 5, purl 50, knit 5. Knit the 4-row pattern eight times.

Knit 4 rows of reverse stockinette: rows 1 and 3: purl all stitches, rows 2 and 4: knit all stitches.

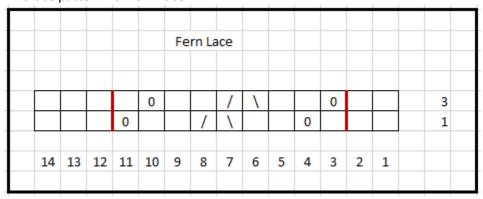
Knit lace pattern #5: Eyelet and Flame Chevron.



Each right-side row is knit as knit 5, knit chart (repeating between red lines 5 times), knit 5 and each wrong-side row is knit as knit 5, purl 50, knit 5. Knit the 24-row pattern once then repeat rows 1-12.

Knit 4 rows of reverse stockinette: rows 1 and 3: purl all stitches, rows 2 and 4: knit all stitches.

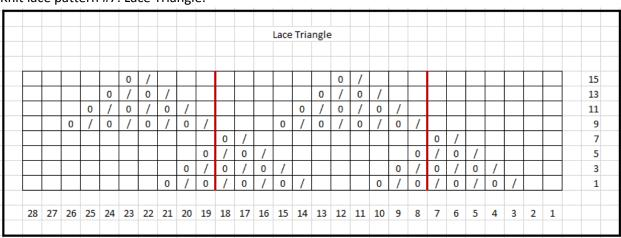
Knit lace pattern #6: Fern Lace.



Each right-side row is knit as knit 5, knit chart (repeating between red lines 5 times), knit 5 and each wrong-side row is knit as knit 5, purl 50, knit 5. Knit the 4-row pattern eight times.

Knit 4 rows of reverse stockinette: rows 1 and 3: purl all stitches, rows 2 and 4: knit all stitches.

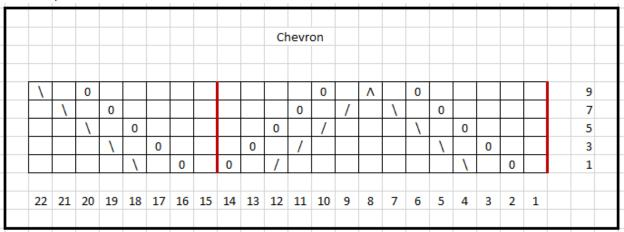
Knit lace pattern #7: Lace Triangle.



Each right-side row is knit as knit 5, knit chart (repeating between red lines 3 times), knit 5 and each wrong-side row is knit as knit 5, purl 50, knit 5. Knit the 16-row pattern twice.

Knit 4 rows of reverse stockinette: rows 1 and 3: purl all stitches, rows 2 and 4: knit all stitches.

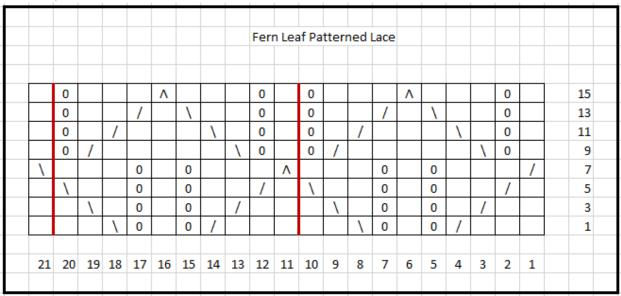
Knit lace pattern #8: Chevron.



Each right-side row is knit as knit 5, knit chart (repeating between red lines 3 times), knit 5 and each wrong-side row is knit as knit 5, purl 50, knit 5. Knit the 10-row pattern three times.

Knit 4 rows of reverse stockinette, increasing 1 stitch: rows 1 and 3: purl all stitches, row 2: knit 29, knit in the front and back of the next stitch, knit 30; row 4: knit all stitches.

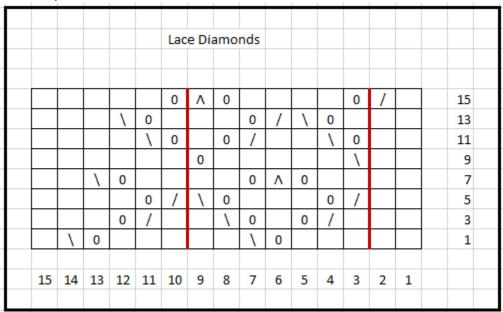
Knit lace pattern #9: Fern or Leaf-Patterned Lace.



Each right-side row is knit as knit 5, knit chart (repeating between red lines 4 times), knit 5 and each wrong-side row is knit as knit 5, purl 51, knit 5. Knit the 16-row pattern twice.

Knit 4 rows of reverse stockinette, decreasing 1 stitch: rows 1 and 3: purl all stitches, row 2: knit 29, knit 2 together, knit 30; row 4: knit all stitches.

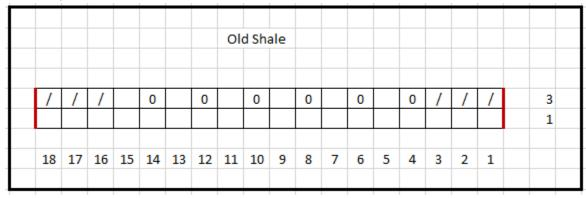
Knit lace pattern #10: Lace Diamonds.



Each right-side row is knit as knit 5, knit chart (repeating between red lines 6 times), knit 5 and each wrong-side row is knit as knit 5, purl 50, knit 5. Knit the 16-row pattern twice.

Knit 4 rows of reverse stockinette, increasing 4 stitches: rows 1 and 3: purl all stitches, row 2: knit 5, (knit 9, knit in the front and back of the next stitch) 4 times, knit 15; row 4: knit all stitches.

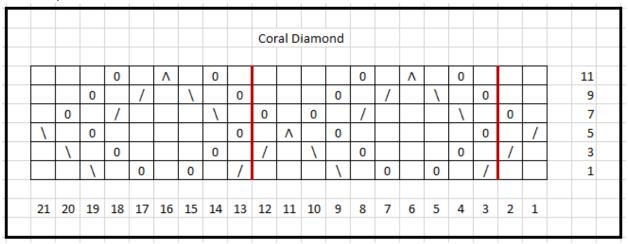
Knit lace pattern #11: Old Shale.



Each right-side row is knit as knit 5, knit chart (repeating between red lines 3 times), knit 5 and each wrong-side row is knit as knit 5, purl 54, knit 5. Knit the 4-row pattern eight times.

Knit 4 rows of reverse stockinette, decreasing 3 stitches: rows 1 and 3: purl all stitches, row 2: knit 5, (knit 12, knit 2 together) 3 times, knit 17; row 4: knit all stitches.

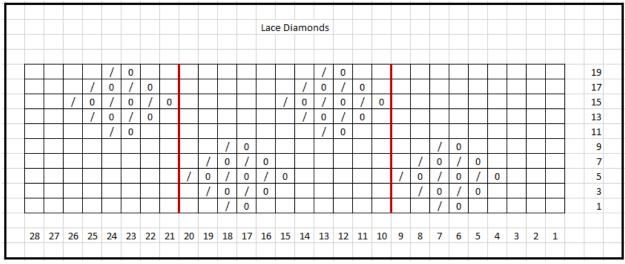
Knit lace pattern #12: Coral Diamond.



Each right-side row is knit as knit 5, knit chart (repeating between red lines 4 times), knit 5 and each wrong-side row is knit as knit 5, purl 51, knit 5. Knit the 12-row pattern three times.

Knit 4 rows of reverse stockinette, decreasing 1 stitch: rows 1 and 3: purl all stitches, row 2: knit 29, knit 2 together, knit 30; row 4: knit all stitches.

Knit lace pattern #13: Lace Diamonds.



Each right-side row is knit as knit 5, knit chart (repeating between red lines 3 times), knit 5 and each wrong-side row is knit as knit 5, purl 50, knit 5. Knit the 20-row pattern then repeat rows 1-10.

Knit 4 rows of reverse stockinette, increasing 1 stitch: rows 1 and 3: purl all stitches, row 2: knit 29, knit in the front and back of the next stitch, knit 30; row 4: knit all stitches.

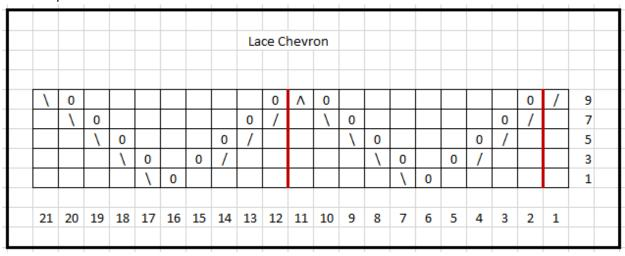
Knit lace pattern #14: Arrow.

				Arr	ow							
	•	/		0		0		\	•		15	
	•	/		0		0		\	•		13	
	•	/		0		0		\	•		11	
	•	/		0		0		\	•		9	
	•	/		0		0		\	•		7	
	•			0	٨	0			•		5	
			0	/		\	0				3	
		0	/				\	0			1	
11	10	9	8	7	6	5	4	3	2	1		

Each right-side row is knit as knit 5, knit chart (repeating between red lines 6 times), knit 5 and each wrong-side row is knit as knit 5, purl 51, knit 5. Knit the 16-row pattern twice.

Knit 4 rows of reverse stockinette: rows 1 and 3: purl all stitches, rows 2 and 4: knit all stitches.

Knit lace pattern #15: Lace Chevron.



Each right-side row is knit as knit 5, knit chart (repeating between red lines 4 times), knit 5 and each wrong-side row is knit as knit 5, purl 51, knit 5. Knit the 10-row pattern three times.

Knit 4 rows of reverse stockinette, decreasing 1 stitch: rows 1 and 3: purl all stitches, row 2: knit 29, knit 2 together, knit 30; row 4: knit all stitches.

Knit 4 rows of garter stitch: rows 1-4: knit all stitches. Bind off loosely.